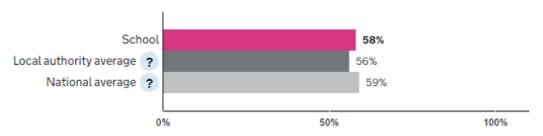
# Choppington Primary School KS2 Data 2021-22

## Reading, writing and maths combined ?

Percentage of pupils achieving the expected standard or higher ?

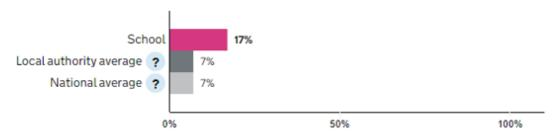
Number of pupils = 12



Percentage achieving the expected standard or higher

### Percentage of pupils achieving the higher standard ?

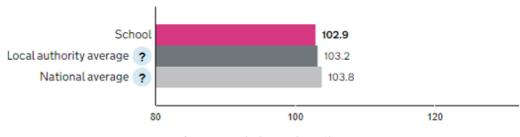
Number of pupils = 12



Percentage achieving the higher standard

#### Maths ?

Number of pupils = 12



Average scaled score in maths

## Progress in reading, writing and maths 💿

Reading	Writing	Maths
Number of pupils = 12	Number of pupils = 12	Number of pupils = 12
Pupils with adjusted scores = 0	Pupils with adjusted scores = 0	Pupils with adjusted scores = 0
Progress score 3.67	Progress score 3.04	Progress score 1.72
Confidence interval ? 0.1 to 7.2	Confidence interval ? -0.4 to 6.5	Confidence interval ? -1.6 to 5.0

## Average scaled score in:

## Reading ?

Number of pupils = 12

